

915 E. Lincoln Lane, Gardner, KS



LEASE RATE: \$17.50/SF NNN | 2,900 SF

DEMOGRAPHICS

	1 mile	3 miles	5 miles
Estimated Population	9,694	23,531	29,852
Avg. Household Income	\$72,596	\$82,625	\$87,498

- White box delivery
- New construction
- Join Urgent Care Facility and Enterprise Rent-A-Car

FOR

LEASE

Parking 8/1,000

CLICK HERE TO VIEW MORE LISTING INFORMATION

 For More Information Contact:
 Exclusive Agent

 GREG ROBERTS | 816.412.7384 | groberts@blockandco.com

Block & Company, Inc., Realtors | 605 W. 47th Street, Ste. 200, Kansas City, MO 64112 | 816.753.6000 | www.blockandco.com

All information furnished regarding property for sale or lease is from sources deemed reliable, but no warranty or representation is made as to the accuracy thereof and the same is subject to errors, omissions, changes of prices, rental or other conditions, prior sale or lease or withdrawal without notic



RETAIL SPACE AVAILABLE 915 E. Lincoln Lane, Gardner, KS FOR

LEASE





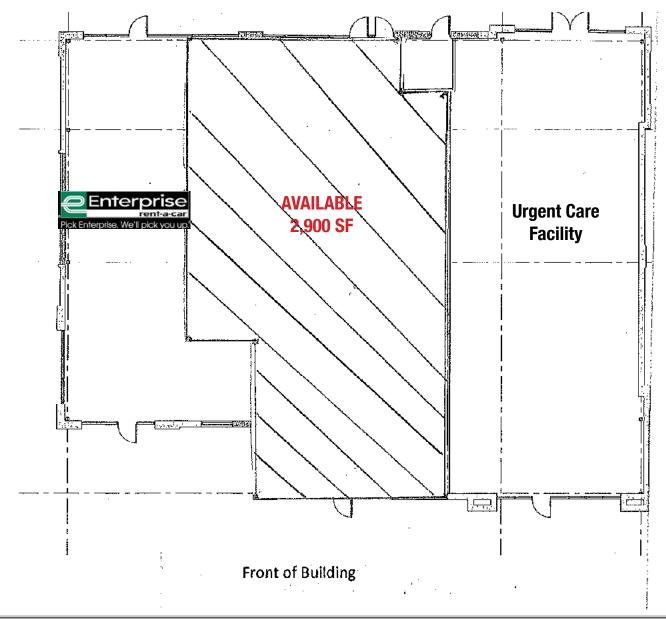
Block & Company, Inc., Realtors | 605 W. 47th Street, Ste. 200, Kansas City, MO 64112 | 816.753.6000 | www.blockandco.com

All information furnished regarding property for sale or lease is from sources deemed reliable, but no warranty or representation is made as to the accuracy thereof and the same is subject to errors, ornissions, changes of prices, rental or other conditions, prior sale or lease or withdrawal without no



915 E. Lincoln Lane, Gardner, KS

FLOOR PLAN



Block & Company, Inc., Realtors | 605 W. 47th Street, Ste. 200, Kansas City, MO 64112 | 816.753.6000 | www.blockandco.com



FOR

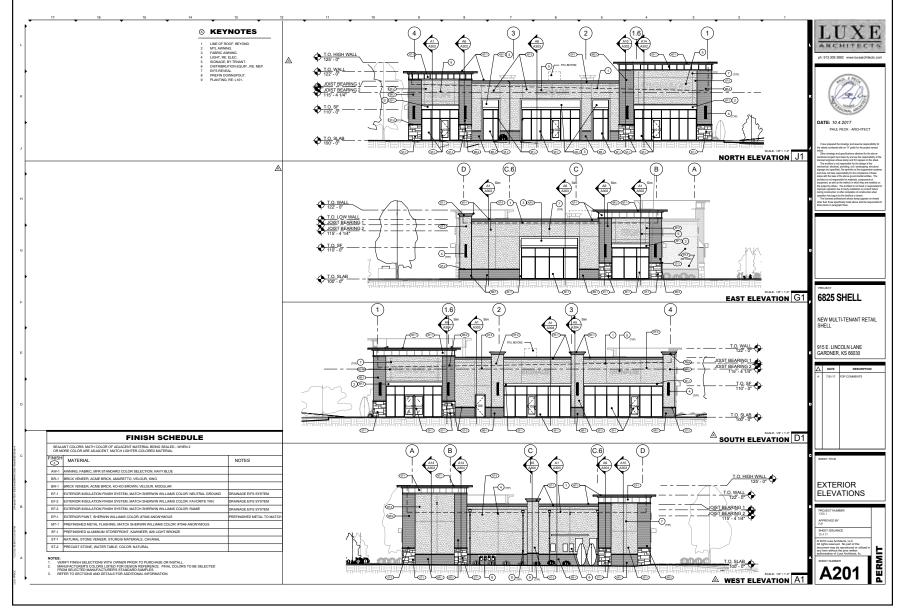
LEASE



915 E. Lincoln Lane, Gardner, KS



ELEVATIONS



Block & Company, Inc., Realtors | 605 W. 47th Street, Ste. 200, Kansas City, MO 64112 | 816.753.6000 | www.blockandco.com

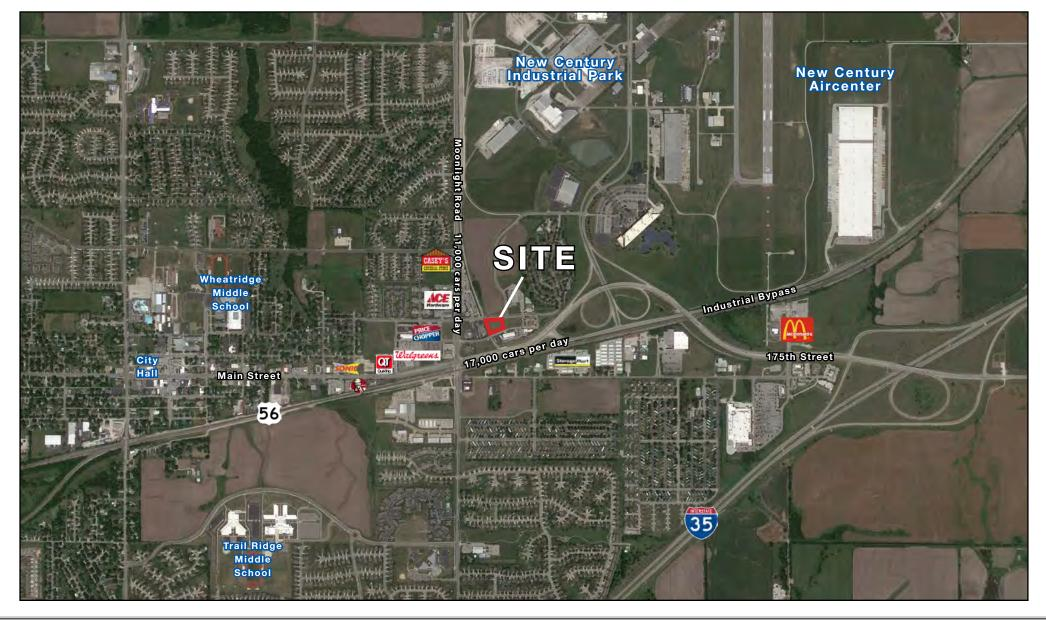
All information furnished regarding property for sale or lease is from sources deemed reliable, but no warranty or representation is made as to the accuracy thereof and the same is subject to errors, ornissions, changes of prices, rental or other conditions, prior sale or lease or withdrawal without not



915 E. Lincoln Lane, Gardner, KS



AERIAL



Block & Company, Inc., Realtors | 605 W. 47th Street, Ste. 200, Kansas City, MO 64112 | 816.753.6000 | www.blockandco.com

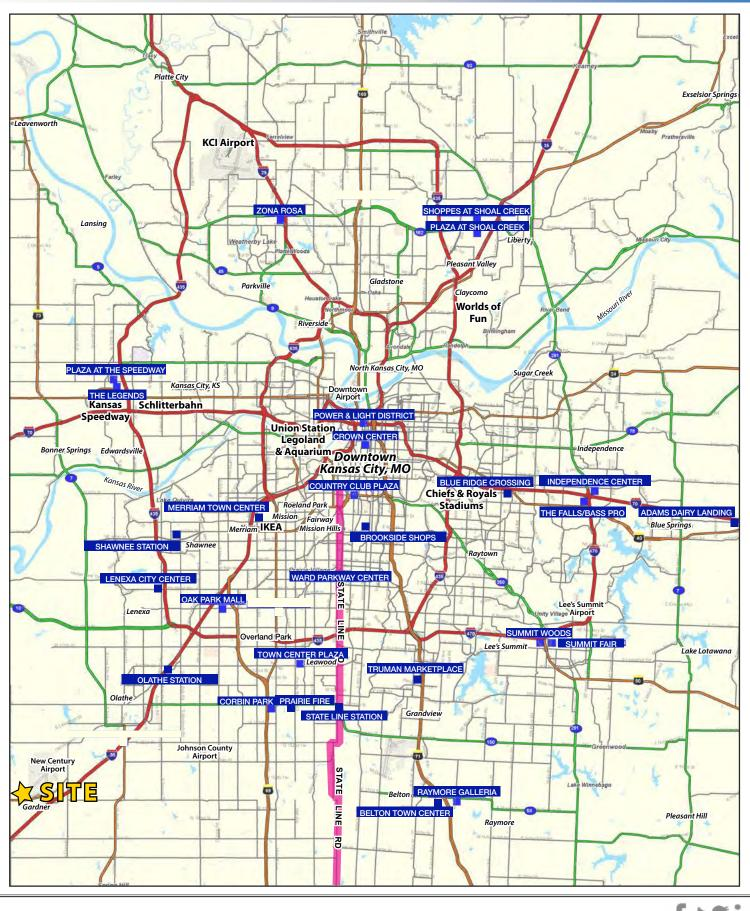




FOR

LEASE

915 E. Lincoln Lane, Gardner, KS



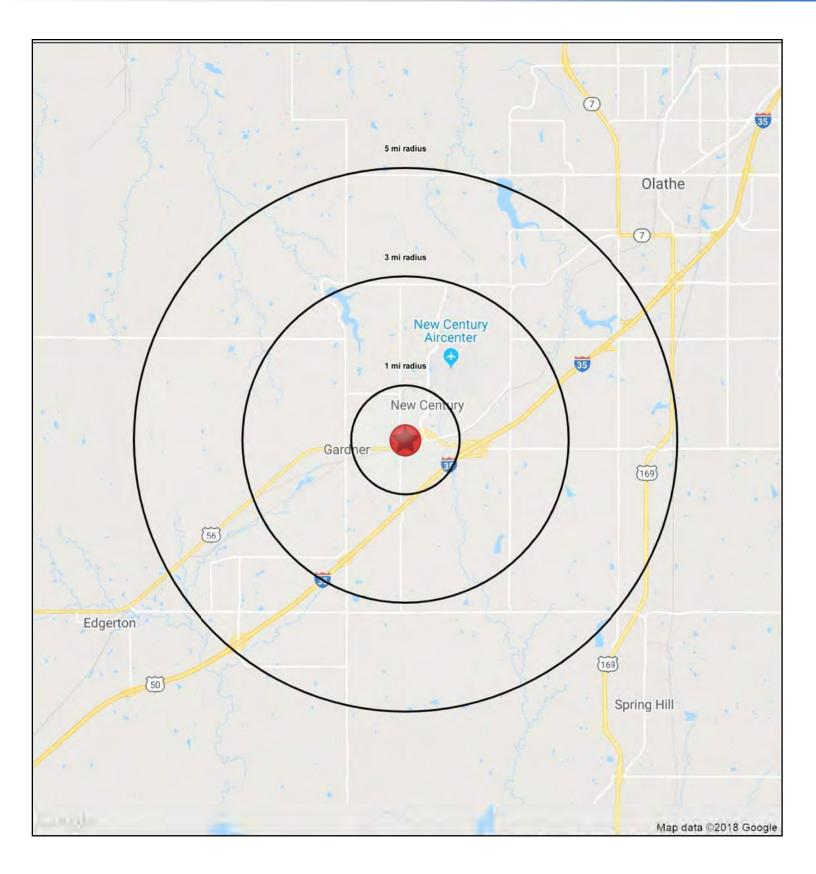
Block & Company, Inc., Realtors | 605 W. 47th Street, Ste. 200, Kansas City, MO 64112 | 816.753.6000 | www.blockandco.com

Al information furnished regarding property for sale or lease is from sources deemed reliable, but no warranty or representation is made as to the accuracy thereof and the same is subject to errors, omissions, changes of prices, rental or other conditions, prior sale or lease or withdrawal without not



RETAIL SPACE AVAILABLE 915 E. Lincoln Lane, Gardner, KS FOR

LEASE



Block & Company, Inc., Realtors | 605 W. 47th Street, Ste. 200, Kansas City, MO 64112 | 816.753.6000 | www.blockandco.com

Al information furnished regarding property for sale or lease is from sources deemed reliable, but no warranty or representation is made as to the accuracy thereof and the same is subject to errors, omissions, changes of prices, rental or other conditions, prior sale or lease or withdrawal without noti



915 E. Lincoln Lane, Gardner, KS



915 E	915 E. Lincoln Lane					
Gardr	ner, KS 66030	1 mi radius	3 mi radius	5 mi radius		
POPULATION	2018 Estimated Population	9,694	23,531	29,852		
	2023 Projected Population	10,341	24,924	31,540		
	2010 Census Population	8,904	20,793	25,968		
	2000 Census Population	5,233	10,811	13,538		
DPU	Projected Annual Growth 2018 to 2023	1.3%	1.2%	1.1%		
Т д	Historical Annual Growth 2000 to 2018	4.7%	6.5%	6.7%		
	2018 Median Age	29.6	31.6	32.7		
	2018 Estimated Households	3,411	8,170	10,371		
DS	2023 Projected Households	3,664	8,714	11,031		
HOUSEHOLDS	2010 Census Households	3,025	6,977	8,726		
	2000 Census Households	1,816	3,787	4,690		
НОГ	Projected Annual Growth 2018 to 2023	1.5%	1.3%	1.3%		
	Historical Annual Growth 2000 to 2018	4.9%	6.4%	6.7%		
	2018 Estimated White	86.3%	87.0%	87.3%		
₽≻	2018 Estimated Black or African American	4.1%	4.6%	4.4%		
RACE AND ETHNICITY	2018 Estimated Asian or Pacific Islander	3.1%	2.6%	2.6%		
	2018 Estimated American Indian or Native Alaskan	0.6%	0.6%	0.5%		
ЪЪ	2018 Estimated Other Races	6.0%	5.2%	5.1%		
	2018 Estimated Hispanic	8.0%	6.7%	6.5%		
ИE	2018 Estimated Average Household Income	\$72,596	\$82,625	\$87,498		
INCOME	2018 Estimated Median Household Income	\$67,259	\$74,755	\$80,047		
Z	2018 Estimated Per Capita Income	\$25,919	\$29,383	\$31,070		
EDUCATION (AGE 25+)	2018 Estimated Elementary (Grade Level 0 to 8)	1.2%	1.1%	1.2%		
	2018 Estimated Some High School (Grade Level 9 to 11)	5.0%	4.1%	4.0%		
	2018 Estimated High School Graduate	24.5%	23.5%	22.5%		
	2018 Estimated Some College	26.0%	25.6%	25.2%		
(AED	2018 Estimated Associates Degree Only	10.4%	10.1%	10.1%		
	2018 Estimated Bachelors Degree Only	23.5%	25.1%	26.0%		
	2018 Estimated Graduate Degree	9.3%	10.5%	11.0%		
BUSINESS	2018 Estimated Total Businesses	261	521	774		
	2018 Estimated Total Employees	2,992	7,581	12,539		
	2018 Estimated Employee Population per Business	11.4	14.5	16.2		
	2018 Estimated Residential Population per Business	37.1	45.1	38.6		

Block & Company, Inc., Realtors | 605 W. 47th Street, Ste. 200, Kansas City, MO 64112 | 816.753.6000 | www.blockandco.com



All information furnished regarding property for sale or lease is from sources deemed reliable, but no warranty or representation is made as to the accuracy thereof and the same is subject to errors, omissions, changes of prices, rental or other conditions, prior sale or lease or withdrawal without n